

The power behind competitiveness

# Delta InfraSuite

Data Center Infrastructure Solutions



www.deltapowersolutions.com

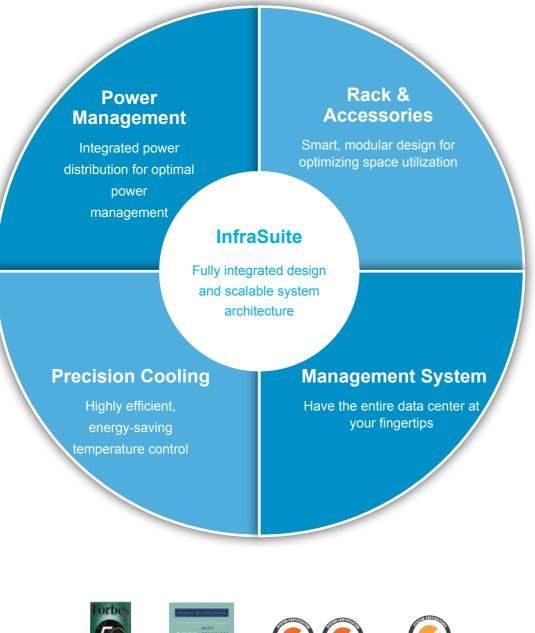
# Delta InfraSuite

## **Data Center Infrastructure Solutions**

Enterprise growth and IT equipment have become so closely linked that planning and building a high performance data room is one of the critical issues for IT managers today.

With 40 years of leadership in the core technologies of power electronics, the expert teams at Delta Electronics have developed a new generation of data center infrastructure solutions: InfraSuite.

Delta InfraSuite includes power system, rack & accessories, precision cooling and environment management system.



# 2007~ 2008

Forbes Asia's Fabulous 50



2009 Frost & Sullivar Green Excellence Award for Corpora

Delta's Manufact Certified by ISO 9001 and ISO 14001 Standards

1

### SGS IECQ Certificate of Hazardous Substa Process Managem

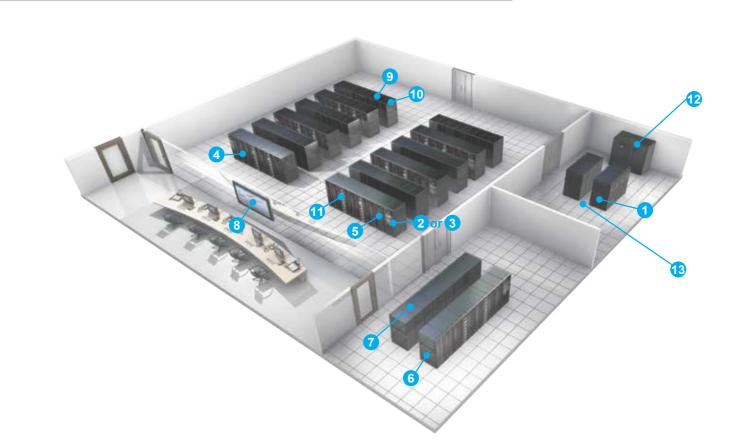


# **Delta InfraSuite Products and Services**

InfraSuite advantages include:

- Modular design for quick and easy assembly
- · Scalability to match data center with enterprise growth
- Optimized installation and operation costs
- · High efficiency, energy-saving power components for eco-friendly data rooms
- · Easy integration with all data room structures
- A complete environment management system for worry-free operations

<del>ç</del>		<b>P</b>
Power Management	Rack & Accessories	Management
1 UPS	6 Modular Rack	8 InfraSuite M Device Mast
2 Power Distribution Unit (PDU)	7 Rack Accessories	9 EnviroStatio
3 Rack-mount Remote Power Panel (rRPP)		EnviroProbe
4 Rack Power Distribution Unit (rPDU)		
5 Static Transfer Switch (STS)		



# System

nager or

### **X Precision Cooling**

1 RowCool RoomCool

(3) Air Distribution Unit

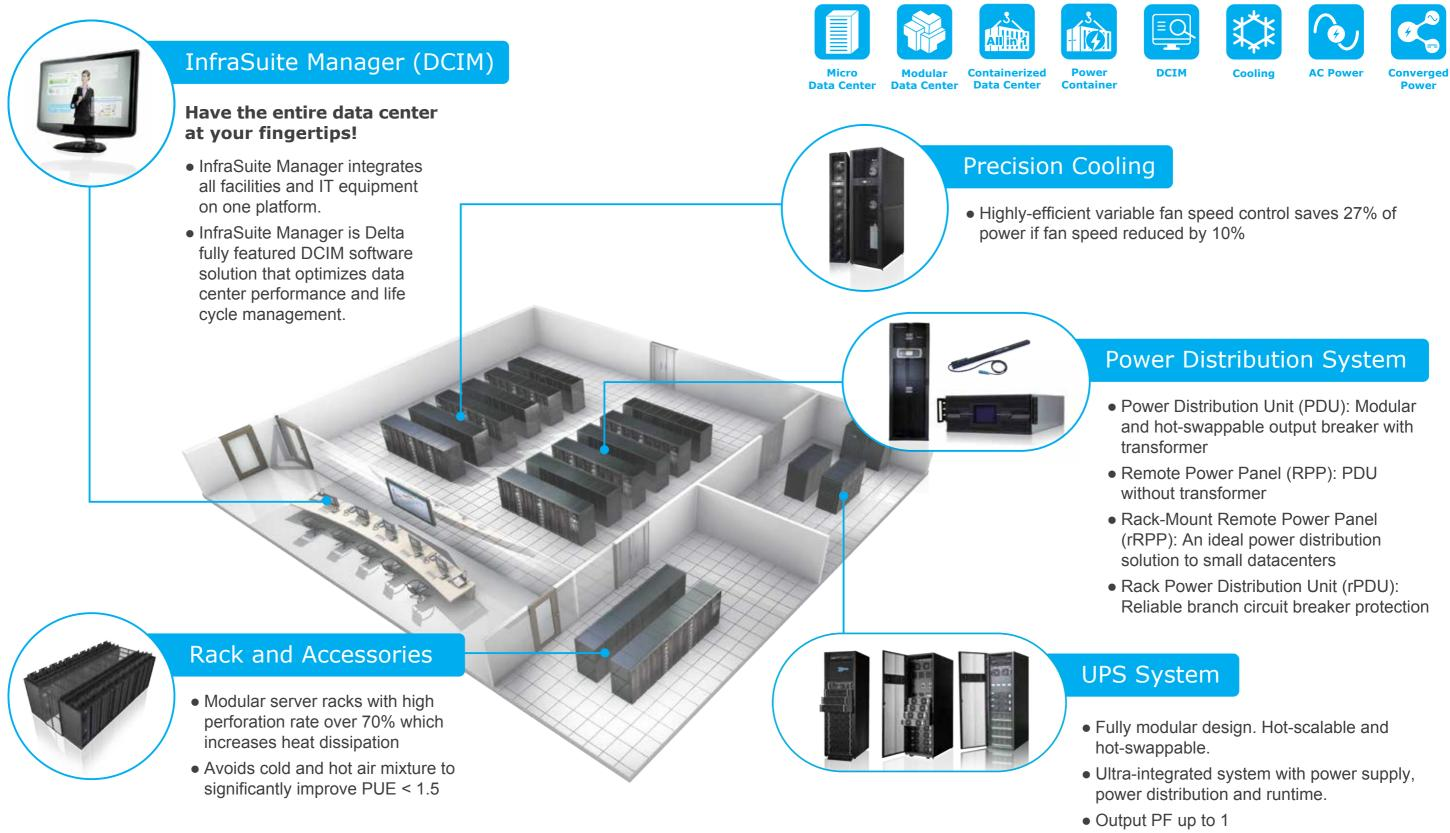
### S. Service

System Design and Planning

Rapid and Comprehensive Services



# Delta InfraSuite **Data Center Infrastructure Solutions**



• Leading power efficiency up to 96.5%



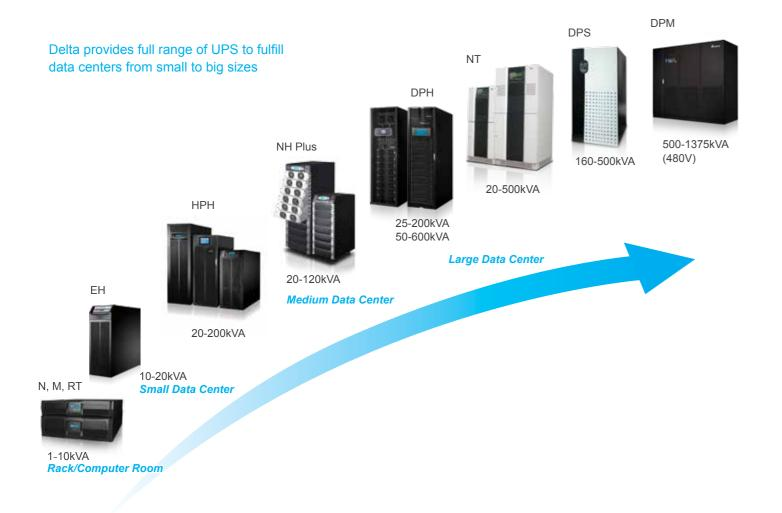
# **Delta UPS**

Our clients are most concerned about power issues such as power failure, power sag, power surge, under voltage or over voltage, frequency variation, harmonic distortion and line noise. Delta Electronics emphasizes the areas of redundant power supply, voltage regulation, equipment protection and adjustment and has designed and developed three UPS product families, Amplon, Ultron and Modulon. Their power range, applications and the equipment they protect are listed below:

Product Family	Power	Тороlоду	Applications
Amplon	1kVA or higher	Single-Phase UPS	Server and Network Equipment
Ultron	10kVA or higher	Three-Phase On-Line UPS	Data center and Industrial Equipment
Modulon	20kVA or higher	Three-Phase Modular On-Line UPS	Modular unit expansion and redundant power supply can be achieved within a single rack.

Delta UPS systems feature the following:

- Leading AC-AC Efficiency
- Fully redundant design and configuration
- High input and output power factors
- · Easy expansion without additional hardware
- Supports to seamless operations at low level of total cost of ownership (TCO)



# **Product Application Matrix**

	Agilon	Amplon					
	VX Series 0.6-1.5 kVA	M Series 1-3 kVA	N Series 1-3 kVA	N Series 6-10 kVA	R Series 1-3 kVA	RT Series 1-3 kVA	RT Series 5-10 kVA
	(line-interactive)	(line-interactive)	(on-line)	(on-line)	(on-line)	(on-line)	(on-line)
Configuration 1:1	0	0	0	0	0	0	0
Configuration 3:1							
Configuration 3:3							
Rack mountable		0			0	0	0
Stand-alone	0	0	0	0	0	0	0
Isolation transformer				0			
Battery '	I	I,E	I, E	I, E	E	I, E	E
Home and office *	0	0	0			0	
Small enterprise, IT and medical **		0	0	0	0	0	0
Medium enterprise, telecom, IT, media ***				0			0
Heavy industry, telecom, IT, Industrial							
	Ultron					Modulon	
	EH Series 10-20 kVA (on-line)	HPH Series 20-200 kVA (on-line)	NT Series 20-500 kVA (on-line)	DPS Series 160-500 kVA (on-line)	DPM Series 500-1375 kVA (on-line)	NH Plus Series 20-120 kVA (on-line)	DPH Series 25-200 kVA 50-600 kVA (on-line)
Configuration 1:1							
Configuration 3:1	0		0				
Configuration 3:3		0	0	0	0	0	0
Rack mountable							
Stand-alone	0	0	0	0	0		
Modular						0	0
Isolation transformer			0	0			
Battery '	E	I (BN/B), E	E	E	E	E	l (75K), E
Home and office *							
Small enterprise, IT and medical **	0	0	0	0			0
Medium enterprise, telecom, IT, media ***	0	0	0	0	0	0	0
Heavy industry, telecom, IT, Industrial	0	0	0	0	0	0	

'l: internal battery, E: external battery

\* PCs, laptops, modems, printers, WiFi and audio equipment

\*\* Computers, servers, networking, medical control and diagnostics, education, banking, industrial automation \*\*\* Telecom base stations, data centers, backbone networks, broadcasting, projection systems

\*\*\*\* Telecom centers, data centers, medical equipment at hospitals, government use, automatic control, oil, gas and power utilities, industrial equipment, automation and control



## Uninterruptible Power Supply, Modulon DPH Series , 25 - 75/150/200 kVA



### Achieve the ultimate availability and scalability

The Modulon DPH supports ultimate availability for data center operations and provides the benefit of "pay as you go" without over-sizing the UPS. While achieving ultimate availability, the Modulon DPH does not compromise on power efficiency performance. When availability, efficiency and expanding according to business needs are essential, the Modulon DPH is the ideal UPS system to provide power protection and total cost of ownership (TCO) savings.

### **Ultimate Availability**

- Advanced fault tolerance design achieved by self redundancy to guarantee operation continuity
- Self-synchronization of power and control modules for continuous online operation even in the event of control module failure to avoid downtime caused by single point failure
- Hot-swappable key modules and components to ensure Mean Time To Repair (MTTR) close to zero without downtime risk

### **High Scalability**

- Vertical expansion from 25kW to 75/150/200kW supporting N+X redundancy in a single rack enclosure to save footprint
- Parallel expansion up to four units without requiring additional hardware
- Optional Rack-Mount Remote Power Panel (applicable for 75/150kW models) has flexibility to arrange its UPS's output power feeding according to its connected critical loads
- Optional built-in battery modules (applicable for 75kW models) at maximum four units (four battery trays each)

### **Excellent Power Performance and Efficiency**

- Full rated power (kVA=kW) to maximize power availability
- High operating efficiency of 95% at 30% light load and 96% from 50% load resulting in marked energy cost savings
- Low harmonic pollution (iTHD<3%) to reduce upstream investment costs and meet demanding power requirements

### **Easy Maintenance**

- · Built-in manual bypass features to eliminate maintenance related downtime
- Proactive detection of fan failure and switch fault for early diagnosis on UPS malfunction
- Plug and play modularity to simplify the maintenance process



### **Technical Specifications**

Model			DPH 75kW System	DPH 150kW System	DPH 200kW System			
Power Rating (kVA)			25, 50, 75	25, 50, 75, 100, 125, 150	25, 50, 75, 100, 125, 150, 175, 200			
Frame			75kW 150kW 200kW					
Input	Nominal Volta	age	380/220V; 400/230V; 415/240V (3 phase, 4-wire +G)					
	Voltage Rang	je	176~276 / 305~477	Vac *				
	Current Harm	nonic Distortion	< 3% **					
	Power Factor		> 0.99					
	Frequency		50/60 Hz					
Output	Voltage		380/220V, 400/230V,	, 415/240V (3 phase, 4-wir	re +G)			
	Output Powe	r Factor	1 (kVA = kW)					
	Voltage Harm	nonic Distortion	≤ 2% (linear load)					
	Voltage Regu	Ilation	±1% (static)					
	Frequency		50/60 Hz					
	Frequency R	egulation	±0.05 Hz					
	Overload Ca	pacity	≤ 125% : 10 minutes	; ≤ 150% : 1 minute				
Interface	Standard		System communication port x 1, LCM port x 1, Parallel port x 2, Smart slot x 2, Output dry contact x 6, Input dry contact x 2, Battery dry contact x 2, REPO					
	Optional		SNMP IPv6 card, ModBus card, Relay I/O card,					
			Battery cabinet temperature sensor cable, Battery cabinet status detection kit					
Conformance	Safety & EM	C	BSMI, CE, EN62040-1					
Other Features	Parallel Redun	dancy and Expansion	Module and system redundancy ; Maximum 4 units					
	Emergency F	Power Off	Local and remote					
	Battery start		Yes					
	Event Log		3000 records					
Efficiency	AC-AC		96% (Tested by TÜV	()				
	ECO Mode		99%					
Environment	Operating Te	mperature	0 ~ 40 °C					
	Relative Hum	iidity	0 ~ 95% (non-condensing)					
	Audible Noise	e (at one meter)	< 62 dBA					
	IP Protection		IP20					
Physical	Dimensions (	WxDxH)	600 x 1090 x 2000 m	nm				
-	Weight	UPS System	310 kg	320 kg	350 kg			
	-	Power Module	32 kg	32 kg	32 kg			
		Rack-Mount Remote Power Panel	32 kg	32 kg	N/A			
		Battery Module	29.5 kg	N/A	N/A			
System Frame	25kW Power		3	6	8			
Maximum Capacity	Rack-Mount R	emote Power Panel (rRPP)	1	2	N/A			
. ,		e (for Rack-Mount RPP)	6	12	N/A			
	Battery Modu		4	N/A	N/A			

\* When input voltage is 140/242~176/305 Vac, the sustainable loading is from 60% to 100% of the UPS capacity. \*\* When input harmonic distortion is less than 1%. All specifications are subject to change without prior notice.





Scalable and Hot-swappable

Optional rRPP Optional with hot-swappable breaker modules and control modules



Optional hot-swappable battery modules



The Modulon DPH is designed in modern IT aesthetics aligned with Delta InfraSuite data center solutions.



Uninterruptible Power Supply, Modulon DPH Series, 50 - 300/500/600 kVA

# Cutting-edge Performance and Reliability:

The world's highest power density providing ultimate MW power protection with leading power performance and super reliability

In this IT intensive world with heavy data traffic driven by cloud, 4G/5G and media streaming applications, IT managers are facing the challenges of increasing rack power density and limited data center space. Delta's innovative modular UPS technologies provide the answer to customers' demand for high power density, high power performance, and ultimate availability. The brand-new Delta Modulon DPH series UPS 50-300/500/600kVA achieves the industry's leading power density of 50kW per module, offering the smallest footprint and best space utilization. The Modulon DPH Series UPS is the ideal modular power protection for MW data centers to achieve total cost of ownership (TCO) optimization.



**Highest Power** Density



Leading Energy



Largest Power in 3U Space

Efficiency

Prediction

### **Excellent Power Performance**

- The industry's leading power density per module at 50kW in 3U space, and the smallest footprint for 500kVA in a single rack and 600kVA in two racks, to achieve the best utilization compared with its peers
- High AC-AC efficiency up to 96.5% and ECO mode to 99% resulting in marked energy cost savings
- · Green mode featuring a load aggregation function optimizes system efficiency

### Ultimate Availability

- Fully modularized design and hot-swappable key modules ensure Mean Time To Repair (MTTR) close to zero without downtime risk
- · Redundant components and dual CAN bus delivers highest system availability and avoids single point of failure
- · Modular UPS grows with your business by parallel expansion up to 8 units for 4.8MVA of total power capacity

### **High Manageability**

- User-friendly 10" color touch screen enables easy local UPS management
- Environment information such as security, water, fire, and temperature can be integrated into the UPS for easy monitoring via the LCD of the UPS
- If the UPS is equipped with an external battery management system, the battery information can be integrated into the UPS and monitored via the LCD of the UPS



### Technical Specifications

Model		DPH 300
Power Rating	kVA	100,150,2
	kW	100,150,2
	Power Module Quantity	Up to 6 ur
Input	Nominal Voltage	220/380V
	Voltage Range	176 ~ 276
	Current Harmonic Distortion	< 3%**
	Power Factor	> 0.99
	Frequency Range	40 ~ 70 H
Output	Voltage	220/380V
	Voltage Harmonic Distortion	≦0.5% (li
	Voltage Regulation	±1% (stat
	Frequency	50/60 ± 0
	Overload Capability	≦125% : 1
Display		10" colo
Interface	Standard	RS232 x
		Smart slo
		External b
	Ontional	contact x
Conformance	Optional Safety	Relay I/O CE
Efficiency	AC-AC Mode	Up to 96.
Linciency	ECO Mode	99%
Battery	Nominal Voltage	±240 Vdc
Dattery	Charge Voltage	±240 vuc ±272V (a
	Protection of Battery Deep Discharge	⊥272v (a Yes
Environment	Operating Temperature	0 ~ 40°C
LIMIOIIIIeilt	Relative Humidity	0 ~ 90% (
	Audible Noise (at one meter)	0 ≈ 90 % ( < 75 dB
	IP Protection	< 75 ub
Others	Parallel Redundancy and Expansion	Module a
	Emergency Power Off	Remote (
	Battery Start	Yes
Physical	Dimensions (W x D x H)	600 x 110
i nyoloal	Weight : UPS System (without power	311 kg
	modules)	011 Ng
	Weight : 50kW Power Module (optional)	36 kg

\*\* When input vTHD is less than 1%.

All specifications are subject to change without prior notice.





50kW in 3U space

User-friendly 10" color touch screen hot-swappable design

Delta InfraSuite

System	DPH 500 System	DPH 600 System
200,250,300	300,350,400,450,500*	500,550,600
200,250,300	300,350,400,450,450	500,550,600
nits	Up to 9 units	Up to 12 units
, 230/400V, 240/4	415V (3-phase, 4-wire + G)	•
6 Vac (full load)		
łz		
/, 230/400V, 240/4	415V (3-phase, 4-wire + G)	)
inear load)		
tic)		
).05 Hz		
	% : 1 minute ; >150%: 1 sec	cond
or touch screen		
	4, USB type A x 2, USB typ	De B x 1. MODBUS x 1.
		x 4, Output dry contact x 6,
	ure dry contact x 4, Externa	
4, BMS (RJ45) x	1, Ethernet x 1	
card, Battery cal	binet temperature sensor c	able
5%		
C		
djustable from 20	04V to 312V)	
(non-condensing)	)	
	< 80 dB	< 85 dB
nd system redun	dancy ; Maximum 8 units	
default) and loca	l (optional)	
00 x 2000 mm		1200 x 1100 x 2000 mm
	317 kg	605 kg
anel.		
	ACCESS N	

Fully modularized and

DPH 300 system is inbuilt with four breakers for easy operation

and maintenance



DPH 500-600K model is highly integrated with four built-in switches



## **Power Distribution Unit**

For power distribution requirements of medium to large data centers, Delta's Power Distribution Unit (PDU) provides an optimal solution. The space-saving PDU is easy to move and adapt to future reconfigurations of the data center. The PDU offers superior power protection and monitoring, and the flexibility & scalability to match your actual power distribution requirements. Not only does it improve availability, it reduces the cost of your initial investment.

### Convenience


- Configurable circuit breaker panel
- LCD display supporting multiple languages
- Recording more than 500 event logs
- · Monitoring the current of each branch circuit breaker
- Built-in RS232 interface for remote monitoring
- Six built-in contact closure outputs
- Two built-in SNMP interfaces increasing availability

### Safety

- Local and remote emergency power off functions
- Current unbalance and phase sequence error alarm
- Optional K-factor isolation transformer enhancing safety and reduces harmonics
- · Optional lightning surge protection module

### Availability

- Easy to relocate, reducing investment costs
- Two built-in sets of panelboards with 42 poles each
- Optional transformers for different output voltages
- Hot-swappable output breaker



▲ Scalable and configurable for present and future demands

### **Technical Specifications**

Model		PDU 80	PDU 125			
Capacity		80 kVA	125 kVA			
Input	Rated voltage Voltage tolerance range Frequency	220/380 Vac, 3 phase 3 wire+ ground, or 3 phase 4 wire+ ground $\pm$ 15% 50/60 Hz $\pm$ 5% (Automatic detection)				
Output	Rated voltage	220/380 Vac, 3 phase	4 wire+ ground			
	Total switching capacity	Based on actual produ	uct specifications			
	Panelboard type	Two sets of panelboar	rds with 42 poles each			
	Shunt switch type	Hot-swap switch capa Optional: 1/2/3 pole	acity: 15 / 20 / 30A,			
Transformer	Input-Output Type	Δ-Υ				
	Efficiency	97.5% (Full-load)				
LCD Display	System		current, system overheat alarm, V-Loss alarm, ırm, ground fault alarm			
Blue light 4.9" graphic interface	Input	total kVA, total kW, tot	Phase voltage, line voltage, phase current, line current, load(%), iTHD total kVA, total kW, total kWh, over voltage/over current alarm, under-voltage/under current alarm, over line current alarm, iTHD abnormal alarm			
	Total output	neutral current, load(% voltage/over current a	oltage, phase current, line current, frequency, %), kVA, kW, kWh, power factor, VTHD, iTHD, ove larm, under-voltage/under current alarm, over ID abnormal alarm, VTHD abnormal alarm, powe			
	Output shunt plate	over current alarm, ur	W, kWh, load (%), iTHD, power factor, line currer nder current alarm, over line current alarm, iTHD er factor abnormal alarm			
	Output shunt	Current, load (%), over current alarm, under current alarm				
	Temperature	Environment (instant	and alarm), transformers (two stage-alarm)			
Conformance	Environment	CE				
	Electromagnetic interference	EN55022				
Communication interface		RS232 x 1, dry contac	ct x 6, SNMP slot x 2			
Optional accessories		Lightning protector				
Dimensions (WxDxH)		600 x 1090 x 2000mm	n (standard 19" cabinet)			
Weight		Excluding transformer	r: 225 kg er: 80kVA: 525 kg, 125 kVA: 630 kg			

All specifications are subject to change without prior notice.



# Delta InfraSuite Power System

## Rack-Mount Remote Power Panel

Delta's rack-mount Remote Power Panel (rRPP) is an ideal power distribution solution to small data center up to 80kVA. Composed of a 4U cabinet, the rRPP can be perfectly integrated with standard server racks and results in saving valuable data center space. For high requirement of data center reliability, it also provides excellent branch protection and branch monitoring functions. The rRPP is a superior solution of power distribution management and reduces the total cost of ownership (TCO) of your small data center.



### **High Flexibility**


- Provides three different rated power levels, 30kVA, 50kVA and 80kVA, for your selection
- The highly scalable design allows installation of at maximum six hot-swappable breaker modules (optional), which means that it can connect at maximum 18 branches
- Various accessories are available for options like TVSS module, main input breaker and SNMP IPv6 card

### High Reliability

- Detects any hot-swappable breaker module's branch
   current
- · Provides abnormal voltage and phase-lack alarms
- Provides system and each branch's current monitoring and alarm functions
- Intelligently judges the specifications of each hotswappable breaker module installed
- Smartly monitors each latch is closed or open, each branch's status and the optional main input breaker's status
- Provides REPO function

### Convenience

- User-friendly 4.9-inch LCD interface
- Built-in RS-232 port and smart slot allow remote monitoring
- Records at maximum 2000 event logs
- · Provides 6 sets of output dry contacts



### **Technical Specifications**

Model		R
Input	Nominal Voltage	2
	Voltage Range	2
	Frequency Range	5
	Main Input Breaker	6
Output	Full Load Rating	3
	Nominal Voltage	2
LCD Display		To E
Interface	Standard	R O
Environment	Operating Temperature	0
	Relative Humidity	9
	Audible Noise	< M
	Protection (IP Degree)	IF
Others	Parallel Redundancy	Ν
	Emergency Power Off	Y
Physical	Dimensions (WxDxH)	4
	Weight	3
	Hot-Swappable Breaker Module	1

All specifications are subject to change without prior notice.



Hot-swappable breaker module

#### Rack-Mount RPP

220/380V; 230/400V; 240/415V (3-phase, 4-wire + G)

220/380V ±15%

50/60Hz ± 5%

63/100/160 A

30/50/80 kVA

220/380V; 230/400V; 240/415V

Total output: Current, load (%), kVA, kW, kW.h and temperature Each branch: Load (%), current and kW.h

RS-232 port x 1, CAN Bus port x 1, Smart slot x 1, Output dry contact x 6, REPO x 1

0 ~ 40°C

90% (non-condensing)

<70 dBA in normal mode (at a distance of 1 meter in front of the Rack-Mount Remote Power Panel)

IP 20

N/A

Yes (Remote)

430 x 665 x 173 mm

38 kg (Max.)

1~6 (at maximum 18-pole supported)





# **Busway for Data Center Applications**

### Delta Cast Resin Busway System

With the brand vision "Smarter, Greener, Together," Delta has utilized its industry-leading power electronics technology to develop the Busway BR Series for data center applications. Different from a conventional power cable system or sandwich busway solutions, Delta has adopted epoxy cast resin technology to significantly increase IP protection level, safety, and reliability. Delta's solution is ideal for use in a variety of industries and climate conditions. The superior electrical and mechanical characteristics of resin minimize the Busway BR Series' dimensions and simplify its structure. The Busway BR Series also has an extended product life cycle, increased reusability, and achieves significant energy savings for customers.

### **Customer Value**

The Busway BR Series features:

- Continuous plug-in core technologies available for expansion and power distribution. Data centers can use them freely
- Ultra safe solution that satisfies the requirements of data centers
- Conforms to different standards, depending on market or customer needs, such as IEC, CNS and GB
- Space-saving and weight-saving solution that overcomes space and loading problems of the data center.
- Highly integrated composite materials that significantly reduce EMC and protect precision devices in the data center, and are safe for human health.

### Delta's Busways vs, Traditional Cable

Delta's Busways excel over traditional cables in terms of safety, electrical properties, reliability, and scalability, making them the best choice for companies looking at optimum TCO.

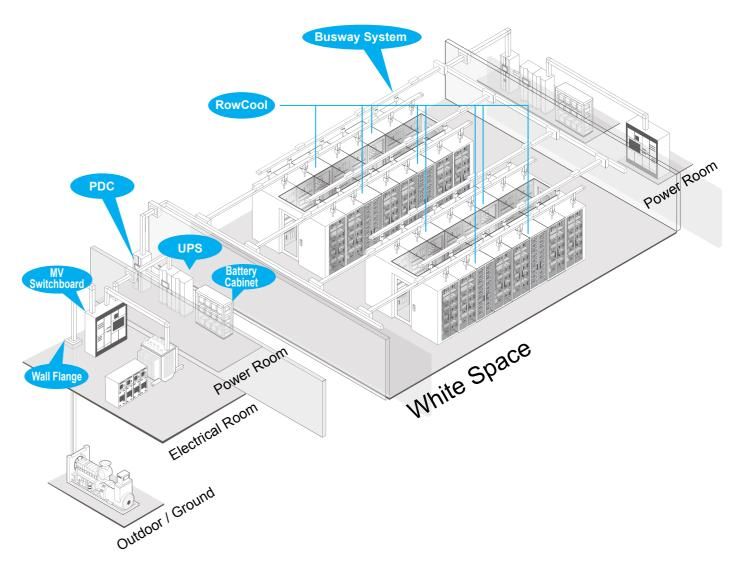
	Cast Resin Busway System	Typical Power Distribution by Cables
System flexibility	Easily detaching joints, replaceable, re-usable and highly adaptable to system design changes	Need re-wiring in case of system changes
Installation and configuration	Quick installation and configuration	Wiring over premises, costly and time-consuming
Space use efficiency	Only 30% of traditional cable wiring, effective in saving installation space	Power distribution by cable needs PDU or RPP that occupies white space
Appearance	Easy to identify and manage at a glance	Messy power wiring, complicated looks
Fire resistance	High, IEC60331	None
IP Rating	The protection level is primarily IP20 for data center applications. It can reach up to IP 54 per requirement	Not specified in the general technical data
Resistance to chemical and corrosion	Excellent	Poor
Instantaneous short-circuit strength	High	Low
Overload capacity (+25% 2hrs)	High	Low in heat resistance (up to about 60 $^\circ\!C$ ), thus being dangerous when overloaded, leading to accelerated insulating materials aging and reduced service life
Insulation rating	High, resin insulation Class F (155℃).	Low

With the recent wave of Big Data and IoT, data centers are responsible for more computing, communication and storage functions. In addition to the increase of their scope, the power density of a single rack cabinet has gradually increased. Effective space utilization is a great challenge for data center construction.

The Delta Cast Resin Busway System BR Series is exclusive for data center applications. Thanks to the epoxy insulation technology, it has a compact structure and size, as well as low EMC that allows it to overcome space limitations in server rooms. Data center designers can easily do wiring construction close to data cables without fear of an impact on their health due to low electromagnetic radiation.

In addition, the plug-in unit can be customized per customers' requirement. It is flexible for use with different power supply systems of server racks. The plug-in unit also applies the flexible "Continuous Plug-In" core technology and is hot swappable. Therefore, it is not constrained by data center space. Customers can carry out expansion or distribution anywhere, which is very flexible.

### Busway Systems in Data Center

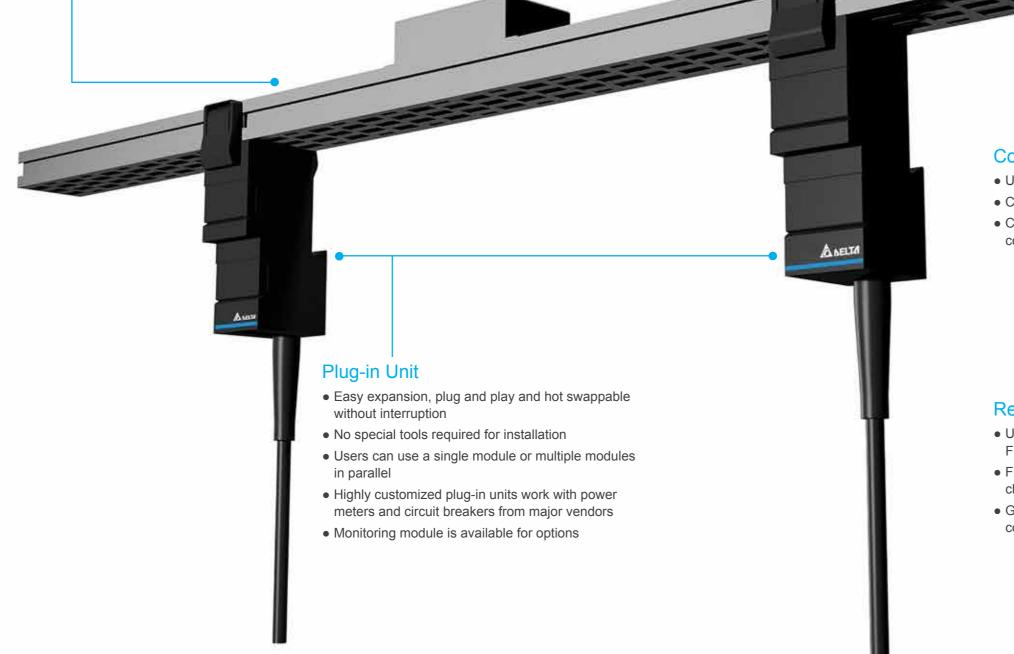




# **Product Advantages**

### **Busway Body**

- Wide power ratings ranging from 250A to 1600A
- Up to 200% neutral
- Highly integrated cast resin technology with epoxy inside
- Pole locations can be reserved or customer can choose the continuous plug-in units upon request
- Numerous standard lengths are available, such as 1M, 2M, 3M, 4M, 5M, 6M
- Length can be customized upon customer request
- IP protection level up to IP54



- Users can select copper or aluminum types as needed • Conductivity of copper conductor is above 99.9% • Copper conductors are entirely tin plated for optimum conductivity and contact reliability

# **Resin Material**

- conditions (up to IP54)





# **Conductor Material**



- Uses epoxy cast resin technology that is highly insulating (Class F 155°C) to enhance safety and reliability
- Fire resistance, waterproof, insulation rating, resistance to
- chemical and corrosion level compliant with industrial standards
- Guaranteed high reliability even in harsh environmental



## **Rack Power Distribution Unit**

Delta's rack power distribution units (rPDUs) provide optimal power distribution for devices inside a rack. In addition to easily distributing power to equipment, rPDUs also provide complete power protection. Delta offers a range of basic and metered rPDUs that you can install vertically or horizontally inside a rack. It makes establishing a data center more efficient.



19

### Metered Rack PDU

### Availability

- · Tool-less installation in Delta's standard rack cabinets
- Brackets included for mounting in other brands' rack
   cabinets
- Zero-U installation saving valuable rack space
- Single or three phase input voltage available

### Safety

- LED current (rms value) display and overload warning indicator
- Branch circuit breaker protection
- International standards of cables and power plugs/ receptacle

### Management

- Upgradable firmware for maintaining optimal function
- Integrated with the InfraSuite management software
- Optional SNMP card for remote monitoring



### Basic Rack PDU

### Availability

- Tool-less installation in Delta's standard rack cabinets
- Brackets included for mounting in other brands' rack cabinets
- Vertical or horizontal mounting method, saving valuable rack space
- Single phase or three phase input voltage available

### Safety

- Branch circuit breaker protection
- International standards of cables and power plugs/ receptacle



### **Technical Specifications**

lodel Input Phas	t Plug Type se	Cable Length	Nominal Input Voltage (Vac)	Input Voltage Range	Output Voltage / Phase	Number of Output Circuit Breakers	Outputs (Number)	Conformance	LED	Communication Interface	SNMP Card	Dimensions (WxHxD)	Weight
DU1113 1	NEMA L5-30P	2.4m	100-120	± 10 %	100-120 Vac / 1	20A/2P Two (UL489)	📮 NEMA 5-15/20R (24)	UL/cUL, FCC	Yes	RS232-1, RS232-2	Option	48x1250x50/90 mm	5.34kg
DU1211B 1	: IEC309-20A-3W	2.4m	200-240	± 10 %	200-240 Vac / 1	20A/1P Two (UL489)	⊞ IEC320 C13 (24)	UL/cUL, FCC	Yes	RS232-1 , RS232-2	Option	48x1250x50/90 mm	4.60kg
DU1213 1	NEMA L6-30P	2.4m	200-240	± 10 %	200-240 Vac / 1	20A/2P Two (UL489)	□ IEC320 C13 (24)	UL/cUL, FCC	Yes	RS232-1, RS232-2	Option	48x1250x50/90 mm	5.24kg
PDU1311 1	(;) IEC309-16A-3W	2.4m	200-240	± 10 %	200-240 Vac / 1	20A/2P One (UL489)	個別 IEC320 C19 (3) 日本 IEC320 C13 (24)	CE, CCC	Yes	RS232-1, RS232-2	Option	48x1250x50/90 mm	4.56kg
DU1313B 1	: IEC309-30A-3W	2.4m	200-240	± 10 %	200-240 Vac / 1	20A/1P Two (UL489)	IEC320 C13 (24) IEC320 C19 (4)	UL/cUL, FCC	Yes	RS232-1 , RS232-2	Option	48x1250x50/90 mm	5.12kg
DU1315 1	: IEC309-32A-3W	2.4m	200-240	± 10 %	200-240 Vac / 1	20A/2P Two (UL489)	IEC320 C19 (4) IEC320 C13 (24)	CE, CCC	Yes	RS232-1, RS232-2	Option	48x1250x50/90 mm	5.44kg
2DU1425 3Y	iec309-32A-5W	1.8m	346-415	± 10 %	200-240 Vac / 1	35A/2P Three (UL489)	圖 IEC320 C19 (9) 冊 IEC320 C13 (3)	CE, CCC	Yes	RS232-1, RS232-2	Option	48x1250x50/100 mm	6.45kg
2DU1425-T 3Y	iec309-32A-5W	2.4m	346-415	± 10 %	200-240 Vac / 1	35A/2P Three (UL489)	EC320 C13 (3)     IEC320 C19 (15)	CE	Yes	RS232-1 , RS232-2	Option	48x1560x50/100 mm	7.22kg
DU2316B 1	(;) IEC309-60A-3W	2.4m	200-240	± 10 %	200-240 Vac / 1	20A/1P Three (UL489)	品 IEC320 C13 (36) @ IEC320 C19 (3)	UL/cUL, FCC	Yes	RS232-1 , RS232-2	Option	48x1560x50/90 mm	7.94kg
PDU2421 3Y	iec309-16A-5W	1.8m	346-415	± 10 %	200-240 Vac / 1	20A/2P Three (UL489)	IEC320 C19 (3) IEC320 C13 (36)	CE, CCC	Yes	RS232-1, RS232-2	Option	48x1560x50/90 mm	6.06kg
DU2525 3∆	(a) CS8365C	2.4m	200-240	± 10 %	200-240 Vac / 1	20A/2P Three (UL489)	□ IEC320 C13 (36)	UL/cUL, FCC	Yes	RS232-1, RS232-2	Option	48x1560x50/100 mm	8.00kg
2DU4425 3Y	iec309-32A-5W	2.4m	346-415	± 10 %	200-240 Vac / 1	35A/2P Three (UL489)		CE	Yes	RS232-1 , RS232-2	Option	48x1660x50/100 mm	8.30kg
2DU4425-M 3Y	() IEC309-32A-5W	1.5m	346-415	± 10 %	200-240 Vac / 1	35A/1P Three (CE/VDE)		CE	Yes	RS232-1 , RS232-2	Option	48x1535x50/100 mm	7.10kg
PDU5113 1	NEMA L5-30P	2.4m	100-120	± 10 %	100-120 Vac / 1	20A/1P Two (UL489)	P NEMA 5-15/20R (24)	UL/cUL	Х	Х	-	48x1250x50/90 mm	4.88kg
DU5213 1	NEMA L6-30P	2.4m	200-240	± 10 %	200-240 Vac / 1	20A/2P Two (UL489)	⊞ IEC320 C13 (24)	UL/cUL	Х	х	-	48x1250x50/90 mm	4.92kg
DU5315 1	(;) IEC309-32A-3W	2.4m	200-240	± 10 %	200-240 Vac / 1	20A/1P Two	IEC320 C19 (4) IEC320 C13 (24)	CE, CCC	Х	Х	-	48x1250x50/90 mm	4.90kg
DU7111 1	NEMA L5-20P	2.4m	100-120	± 10 %	100-120 Vac / 1	20A/1P One	SINEMA 5-15/20R (8)	UL/cUL	Х	Х	-	440x44x55 mm	1.56kg
DU7211 1	NEMA L6-20P	2.4m	200-240	± 10 %	200-240 Vac / 1	20A/1P One	品 IEC320 C13 (12)	UL/cUL	Х	Х	-	440x44x55 mm	1.64kg
DU7311 1	: IEC309-16A-3W	2.4m	200-240	± 10 %	200-240 Vac / 1	20A/1P One	品 IEC320 C13 (12)	CE, CCC	Х	Х	-	440x44x55 mm	1.48kg
PDU7425 3Y	(iec309-32A-5W	2.4m	346-415	± 10 %	200-240 Vac / 1	20A/1P Six	(ID) IEC320 C19 (6)	CE, CCC	Х	Х	-	440x44x250 mm	4.80kg
DUE421B 3Y	iec309-20A-5W	2m	346-415	± 10 %	200-240 Vac / 1	20A/1P Three (UL489)		UL/cUL, FCC	Yes	RS232-1	Built-In	58x1750x60/100 mm	6.86kg
DUE423B 3Y	iec309-30A-5W	2m	346-415	± 10 %	200-240 Vac / 1	20A/1P Six (UL489)	EE IEC320 C13 (6)     IEC320 C19 (18)	UL/cUL, FCC	Yes	RS232-1	Built-In	58x1750x60/100 mm	8.30kg
DUE428 3Y	iec309-63A-5W	2m	346-415	± 10 %	200-240 Vac / 1	20A/1P Nine (CE/VDE)	EE IEC320 C13 (6)	CE	Yes	RS232-1	Built-In	58x1750x60/100 mm	13.40kg
DUE428II 3Y	iec309-63A-5W	2m	346-415	± 10 %	200-240 Vac / 1	20A/1P Nine (CE/VDE)		CE	Yes	RS232-1	Built-In	56x2325x60/100 mm	15.10kg
DUE525 3 🛆	(i) CS8365C	1.8mm	200-240	± 10 %	200-240 Vac / 1	20A/2P Three (UL489)	➡ IEC320 C13 (30) IEC320 C19 (6)	UL/cUL, FCC	Yes	RS232-1 , RS232-2	Option	48x1780x50/100 mm	9.00kg
DUE928 3 A	iec309-63A-4W	2m	200-240	± 10 %	200-240 Vac / 1	20A/2P Six (CE/VDE)	品 IEC320 C13 (12)	CE	Yes	RS232-1	Built-In	58x1750x60/100 mm	12.80kg

### Interface

Interface	Function
RS232-1	Connect to a PC for remote operation or a firmware upgrade
RS232-2	Connect to an SNMP card or to another rPDUs

All specifications are subject to change without prior notice.



### Static Transfer Switch

The Static Transfer Switch (STS) safeguards the uninterrupted operation of mission critical IT equipment. Powered by two independent power sources, the STS rapidly switches from one source to the other automatically when the power supply used to power its connected load fails.

For data center applications the STS allows power drop risk to be shared or distributed to each rack to prevent power loss for the whole system. The STS offers an efficient and reliable switch that supports the high redundancy requirements of mission critical power systems.

### Availability


- Adopts SCR with a relay in parallel as a switching device to increase reliability without sacrificing efficiency.
- · Supports power redundant configurations for high reliability
- Monitors the health of the power source and performs the transfer automatically

### Convenience

- · Rack-mounted type with 1U size for easy installation and relocation
- · Built-in SNMP for remote management
- LED indicators show power flow
- Self-test function

### Safety

· Break before make prevents short circuits between two sources



▲ Supports power redundant configurations for high reliability

### **Technical Specifications**

Model	STS16002SR
Rated Current	16A
Regulatory	CE / UL
Nominal Voltage	200/208/220/230/240 Vac
Display	LED
Connection	Input : C20 x 2 pcs Output : C13 x 4 + C19 x 1 pcs
Communication	SNMP
Operating temperature	0 ~ 40°C
Typical Transfer Time	6 ~ 10ms
Storage temperature	-15 ~ 50°C
Humidity	0% ~ 95% RH (non-condensing)
Audible Noise (at one meter)	< 40 dB
Physical Dimensions (H x W x D)	43mm x 440mm x 385mm
Weight	4.85 kg

\* Under the condition of 35 °C; if the environment temperature is 36-40 °C, the product should be de-rated to 25.6A. All specifications are subject to change without prior notice.

### **STS 16A**



Corporate Leadership Standards



STS30002SR
30A*
CE
Input : IEC309 / Hardwired Output : IEC309 / Hardwired
43mm x 440mm x 385mm / 43mm x 440mm x 390mm
7.6 kg / 6.2 kg

# **STS 30A**

Process Management



# Delta InfraSuite Rack & Accessories

### Modular Rack

The modular rack is essential gear for data centers. Delta has developed a modular rack that increases space utilization and heat dissipation via 70% perforation to meet high density IT room requirements.



### Convenience

- Tool-less installing and removing & reversing front and rear doors
- Removable power trough on the roof neatly managing power, network and optic cables
- Tool-less removable roof cable ports for easier cable access and management
- Removable bottom cover allowing cable access through raised floor
- · Casters for convenient moving
- Front and rear U-position numbers for easy installation
- Easy to join racks in a row for a clean and secure data room
- Front and rear doors open up to 130° for convenient installation and repair
- Full range of accessories supporting a well-managed and organized data room

### Flexibility

- Split rear doors reducing space required for hot aisles
   and simplifying maintenance
- Adjustable mounting rails with numbered guides helping adjust depth for different installation needs
- Four multipurpose mounting bays for installing 0U PDU or vertical cable trough
- Fully meeting industry-standard EIA-310 rack requirements

### Safety

- Supporting up to 1420kg static weight
- IP20 environment protection rating
- · Adjustable leveling feet for stability and security
- Front and rear doors grounded to the rack
- Front and rear doors with locks







Vertical Position Marks



4 Universal Mounting Brackets



Roof Cable Ports & Covers

### Conformance

Protection Rating	IP20
Rack Standards	EIA-310-D
Safe Grounding	UL 60950 (max. 63A)
Environmental	RoHS

### Environment

Temperature	Operating: 0 ~ 40°C Storage: -15 ~ 50°C
Relative Humidity	Operating: 0 ~ 95%
Elevation	Operating: 0 ~ 3000m

### Physical

ltem	Model	W (mm)	H (mm)	D (mm)	Packing Dimensions W x H x D (mm)	Net Weight (kg)
1	SR3110	800(19")	2000	1100	830*1160*2156	150
2	SR1110	600	2000	1100	630*1160*2156	137

These specifications are subject to change without notice. Please contact us or our distributors in your region for the latest specs.



### Rack & Accessories





# Delta InfraSuite Rack & Accessories

### **Rack Accessories**



**1U Blanking Panel** 

SR9006

(10pcs/per box) W482.6xH43.7xT1.0



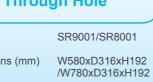
Load Capacity (kg) 40 Dimensions (mm) W482xD718xH44






### Power Cable Trough with Through Hole

Model Dimensions (mm)





Model

Dimensions (mm)




**2U Blanking Panel** 

SR9007

(10pcs/per box) W482.6xH88xT1.0





**Ring Type Wire Holder** 

SR7004 (10 pcs)

W45xD85xH5



### Accessory List

Dimensions (mm)

Model

lodel	Description	SR1110	SR3110
SR7001	1U HORIZONTAL CABLE MANAGEMENT	•	•
SR7002	VERTICAL CABLE MANAGEMENT CHANNEL	•	•
SR7003	CABLE LADDER,300 mm	•	•
SR7004	RING TYPE WIRE HOLDER (10 pcs/per box)	•	•
SR8001	POWER CABLE TROUGH WITH THROUGH-HOLE,800 mm		•
SR8002	CABLE TROUGH WITH TROUGH-HOLE,800 mm		•
SR8003	BOTTOM COVER FOR W800*D1100 RACK CABINET		•
SR9001	POWER CABLE TROUGH WITH THROUGH-HOLE,600 mm	•	
SR9002	CABLE TROUGH WITH TROUGH-HOLE,600 mm	•	
SR9003	BOTTOM COVER FOR W600*D1100 RACK CABINET	•	
SR9004	1U FIXED SHELF	•	•
SR9005	1U SLIDING SHELF	•	•
SR9006	1U BLANKING PANEL (10 pcs/per box)	•	•
SR9007	2U BLANKING PANEL (10 pcs/per box)	•	•

These specifications are subject to change without notice. Please contact us or our distributors in your region for the latest specs.

Dimensions (mm)

Model

Model

Dimensions (mm)

### Rack & Accessories





### InfraSuite Manager - Data Center Infrastructure Management (DCIM)

"Due to rapid technology advances, enterprises are demanding centralization of management processes and also a consolidation of infrastructure into a centralized location; limited availability of computing resources, power and space has led to an increasing demand for DCIM (Data Center Infrastructure Management) solutions."

> - Global Data Center Infrastructure Management Market Technoavio. 2016

The velocity of its growth, coupled with its real and tangible benefits makes understanding DCIM important not just for facility managers, but also for CIOs and IT managers. Delta InfraSuite Manager is the fully featured DCIM software solution to deliver automation and visibility into the data center and increase the ease of management on a comprehensive platform. InfraSuite Manager optimizes the performance and life cycle management of the data center.



### Benefits of InfraSuite Manager

### Central View from One Platform

InfraSuite Manager provides users a central view to observe all of the critical information for a data center based on a single real-time platform.

### **Cost Effective**

Organizations with corporate operation of cost efficiency initiatives can also look to DCIM to better manage and optimize resource use across their entire infrastructure, as well as help lower their impact on the environment. PUE (Power Usage Effectiveness) is improved and costs are reduced accordingly.

### **Increased Availability**

By viewing critical information in the data center, the availability of the data center has been increased. InfraSuite Manager offers advanced alert algorithms across the infrastructure. It helps the data center mitigate the risk of downtime.

### Sustainability Management

Having insight into the future of the data center's dayto-day operations, and understanding how to optimize the data center's resource allocation is invaluable to a business. InfraSuite Manager not only enhances capacity and asset management but also improves overall productivity, which can extend the data center life cycle.

### Empower your data center

### For Facilities Managers

### For IT Managers



- · Overall layout of your data center
- · Overall environment mapping or profile of your data center
- All equipment status
- Chiller plant status and profile
- Power diagrams
- · Alarm notification and reporting
- port for each rack Multiple site management · Alarm notification, reporting and schedule
- IPMI

### Management Philosophy for Data Center Optimization



### **Product Features**



#### Delta InfraSuite



### For Chief Information Officers CIOs



· Access control and surveillance Asset management Rack utilization, rack U-space, weight, power load and network



- · Real time and historical PUE
- Electricity cost and billing
- Overall capacity utilization
- Work order progress and approval process
- Alarm notification and reporting

### Measurement

Measure and monitor the overall data center environment in real-time from a central dashboard

### Analytics

Create a virtual model of the infrastructure to digitally map the relationships between all these components

### Plan

Manage the data center better based on insightful historical information and trend analysis with wellgrounded planning

### Action

Define actionable solutions and configurations to execute









Asset Inspection





Capacity

Work Order

## Base Model (Operation Platform)

The base model of the InfraSuite Manager provides realtime critical information for a data center across floors or locations. It also gives recommendations on how to resolve issues, and offers a built-in report generator tool and template that provide device information and trend charts in the reports. The base model is the fundamental monitoring platform and extensional function modules can be added according to the demands of enterprises or organizations. The communication architecture of InfraSuite Manager uses Master/Slave and Browser/ Server architecture for the Windows client and web browser user interface.



FIGURE 1. Overview of Data Center - Temperature



FIGURE 2. Dashboard of PUE

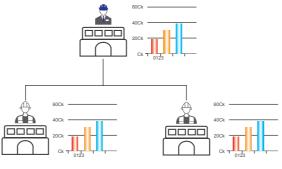


FIGURE 3. The Hierarchy of Energy Analysis



FIGURE 4. Asset Module - Rack Management

# Capacity Module

Capacity Module allows data center managers to plan for the future more effectively through the use of detailed data on rack space, weight, network, power and cooling capacity in the data center. For example, Capacity Module helps data center managers evaluate resource consumption, making it easier for them to plan and decide on the future allocation and most suitable installation locations for IT devices.



### Work Order Module

The Work Order Module provides a highly customizable platform that enables users to design work order templates for different management purposes. Different variables such as names, types, priority, schedule, roles of tasks can then be set by the administrator. This helps users not only simplify and integrate the process of change management, but also extends the life cycle of data center operation.

# Asset Inspection Module

The Asset Inspection Module of the InfraSuite Manager is used with a user-friendly mobile app which makes it smarter and more efficient for the inspector to complete his/her inspection process. Customizable templates can be designed for different types of assets. Users can also upload photos of the inspected assets to InfraSuite Manager. Unique QR codes of each asset can be generated by the system, making the tasks more intuitive.

### System Requirements

	InfraSuite Manager (Server)	InfraSuite Manager (Windows Application UI)	InfraSuite Manager (Web Monitor UI)
Hardware	CPU: > 2GHz	CPU: > 2GHz	CPU: > 2GHz
	Memory: ≥ 8G Free HD Space: 500G mirrored	Memory: ≥ 4G	Memory: ≥ 4G
Software	Support OS: Windows 7, 8, 10, Windows Server 2008, 2012, 2016	Support OS: Windows 7, 8, 10, Windows Server 2008, 2012, 2016	Recommended Web Browser: Microsoft Internet Explorer v11, Google Chrome v30, Mozilla Firefox v23 and Safari v5.

# PUE Energy Module

The Energy Module of the InfraSuite Manager contains the functions of energy measurement, PUE calculation, electricity tariff formula, and historical data analysis. In addition, it includes organizational energy classification and management mechanism. With time and experience operating this system, datacenter managers develop greater agility for managing energy consumption. This module can transform energy consumption data collected from power meters, UPS (Uninterruptible Power Supply), PDU (Power Distribution Unit) and environment detectors into dynamic charts and graphs, including line charts, bar charts, and pie charts based on user preference.

# Energy Analysis Module

Energy Analysis is not just for a single site but for the entire organization. The electricity tariff formula can be customized for each department. In terms of detailed energy analysis, Delta offers diverse scenario analyses, including energy usage KPI, comparison, energy combination analysis, abnormal energy usage ranking, and energy usage estimation.

# Asset Module

Asset Module offers graphical views of assets in every single rack in the data center. This makes it easy to quickly identify the power path and network topology map. In the case of assets without proper management, it often leads to a higher mean time to repair (MTTR) and lowering the availability of the data center's equipment.

### Management System

the rest of the second s		man and the second second
the contract of the second	moter ( sain ) , her , herein !	
and the second second		
		A break or price
and a second sec		4.4
Charles 4 1-	in the the the	The state of the s
6 F304he Countries	the lite lite lite	The second secon
Contract I and a second	100 000 000 000 000	11-M
Page No.		1.0
Planta fact	1444 EACH EACH EACH	The second secon
Startin Contraction		- Company of the local division of the local
1990		The state of the s
	10 Store 2 Sto	The second secon
		- Law -
122	10 10 10 10 10 10 10 10 10 10 10 10 10 1	The second second
1 (1 m m m m m m m m m m m m m m m m m m		1
1222 10 10 10		
	THE LASE SALE AND	A DOWN
		and the second se
121		
5 P.C		

FIGURE 5. Automatic Availability Calculation

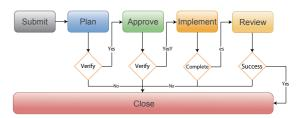


FIGURE 6. The Process of Change Management

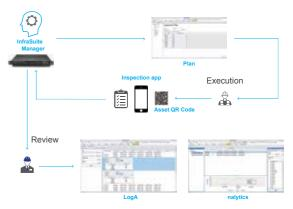


FIGURE 7. The flow of Inspection Execution and Review



### InfraSuite Device Master

InfraSuite Device Master provides a rich set of capabilities that simplify and automate critical device monitoring. It allows users to observe the status of all devices, query event logs or history data, and assists users in taking appropriate action. With cost effective deployment, this software solution is scalable to match your business growth.

## Benefits of InfraSuite Device Master

### Free to Download

InfraSuite Device Master is free to download with 5 nodes by default for monitoring your devices. Various infrastructure facilities such as power and cooling in a data center can be monitored.

### **Real-Time Monitoring**

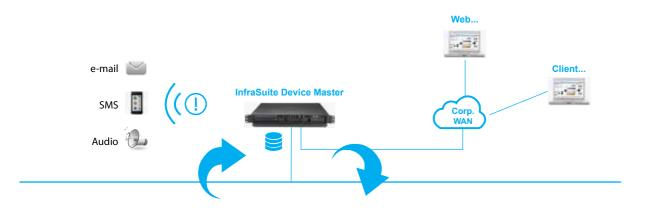
Users can gather the latest status of critical facilities in a data center through the system screens of InfraSuite Device Master. InfraSuite Device Master also lets you view all of a site's device information, query history and events at the same time, even for multiple sites in different countries.

### Easy to Deploy

The download file is ready on the Delta Software website. InfraSuite Device Master is easy to install on your server or PC, with software designed for quick installation and implementation.

### Migration to InfraSuite Manager (DCIM)

If you are not only looking for device monitoring but also a complete DCIM solution, InfraSuite Device Master is the easiest way of migrating to InfraSuite Manager, which is Delta fully featured DCIM software solution.



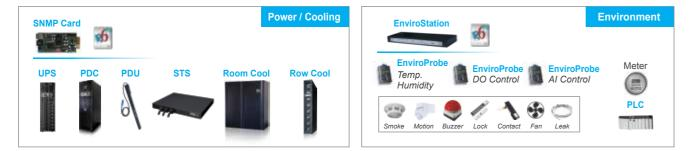


FIGURE 1. Delta InfraSuite Device Master Monitoring Application

To try the lite version of DCIM (InfraSuite Device Master), please go to: http://www.deltapowersolutions.com/en/mcis/data-center-infrasuite-device-master.php

### **Product Features**

### **Navigational Graphics**

Navigational graphics of the InfraSuite Device Master are customizable. Users can design a floor layout using the provided components.

### **Multiple Protocol Support**

InfraSuite Device Master supports multiple device protocols, such as Modbus, SNMP and OPC.

### **Proactive Notification**

Proactive notifications provide automated, personalized email, short messages, and audio to users.

### **User Account Management**

Users can be classified into groups based on privilege levels. The job scope of each privilege level is defined by administrators. The jobs include the level of visible access to layout plans, device control and system operation.

### Event Management

InfraSuite Device Master has categorized event levels with 16 levels to help users take appropriate action accordingly. Besides, events can be queried by time, type, level and devices. InfraSuite Device Master records the system, operator and device events in its database where the user can review the events' status.

### Data Storage and Backup

InfraSuite Device Master stores all history events and data into its database. Users may use this data for analysis. In addition, the database can be backed up automatically base on user preference.

### System Requirements

	InfraSuite Device Master (Server)	InfraSuite Device Master (Windows Application UI)	InfraSuite Device Master (Web Monitor UI)
Hardware	CPU: > 2GHz	CPU: > 2GHz	CPU: > 2GHz
	Memory: ≥ 4G Free HD Space: ≥ 50 G	Memory: ≥ 4G	Memory: ≥ 4G
Software	Support OS: Windows 7, 8, 10, Windows Server 2008, 2012, 2016	Supported OS: Windows 7, 8, 10, Windows Server 2008, 2012, 2016	Recommended Browser: Microsoft Internet Explorer v11, Google Chrome v30, Mozilla Firefox v23 and Safari v5.

Free





FIGURE 2. Navigational Graphics

				-				N. 8
and the loss						. 167	and the second second time	a report
state ( barried ( ) and ( ) and								
	I have the							
			-	Antes	12-	Serieter Steel.	Here HEE	1
	A COMPANY	1 10 10 to 1		and parts	Married Married		Transformer (1977) 1971	
DATE OF BUILDING	A 1000	· ·····		1010-0407	minimum.		fater bleve-	
har he	Di terre			00102000	Mile particular		Colory Marco	
lited .	(a) and	· ·····		101003-0000	providential designs.		Contract Contract	contribute.
in terms		O minimum		******	Internation of the local division of the loc		(max long)	Constant Sector
10 Server	1 1.000	B menere		001123000	per contra de la c		time line.	ineripe.
(2 Notes	1	C timese		101103-0000	and the particular		and the local	
Real land	A - bare	d margar		anti-page	MINISTER.		Orientitate.	Constitute.
14 No. 10	a heat	B ingenation		0712070	<b>NISIDAR</b>		Generations.	institute.
i territeringi estat	X laws	B Melder		all side that	Principal		Control Service	interiore.
	Day take	<ul> <li>Information</li> </ul>		active metal	-		print (mar-	Conscious.
- Device	4 1000	<ul> <li>Intermini</li> </ul>		ACHICANNA .	Mindania.		Server Serve-	deserver.
Concentration of Concen	10 1000	and the second s		and the second	minimum.		Second Second	institute.
ine.	at himi	· Information		2014/24/04	period points		Scherifieren ;	inerine.
	the same	<ul> <li>Internation</li> </ul>		ALC: UNKNOWN	ACTUAL DOCUMENT		Street Street.	inerite'
	Del later	2 11-1000		and the particular	period press		lanes land.	analigen.
	Die Apres	Entertaine		Intraction and	And the lot of the lot of		Aster laws	intenière.
	and the second	<ul> <li>Scientistical</li> </ul>		ACCOUNT.	All with prime!		Colorest Colores	manian.
	a teach	R. Mahakan		Arrist artest	Anital press		Careful Tana	Constraints -
	at terms	B bilgrietter			mind sized		And a second sec	and the
	in test	B tribtan		Arritant.	Madada		Carloss Conten	interiore.
	a	· Interior		investment.	ACCR 914		town line.	manter.
	20 5400	B Disease		0.71.2 (1994)	<b>NUMBER</b>		Generalizes.	Consultant.
	De Las	B Interative		ALC: NOT THE OWNER.	Mail and		large lines.	interaction.
	8 . here:	B biscome		0715100	101012-040		an exclusion	institut.
	A 1444	B increase		BOTH STREET, ST.	per-country		Compactments.	conten.
	a	B Hitchester		anti-pages	MACHINE.		Server Lores.	Consulation.
	10 to			01114 0100	******		(may long-	- institute-
	1	· House		and the second second	ALC: UNK		tata lan	imation

FIGURE 3. Event Log List



## EnviroStation

Delta's Environmental Management System (EMS) monitors the environment and conditions in the data center, including temperature, humidity, water leakage, alarms for fire, smoke, and unauthorized entry. The EMS offers IT managers an integrated platform for more convenient monitoring of today's data center.

EnviroStation integrates the monitoring of the data center's environment and other conditions, and sends the data to a central manager via network. User-defined alarms ensure the data center's security.



### Easy to manage

- · Assess and collect key data center information for enhanced management
- · Real-time notification providing faster management response and more effective operations
- Setting manager password for higher security
- · SNMP allowing easy integration with any enterprise management system

### Convenience

- · Monitoring via internet browser
- InfraSuite Manager remote monitoring software providing prompt handling of any data center situation
- · Graphical interface and historical data records for more effective management
- · Real-time alarm notifications shortening management response time

### Flexibility

- Supports SNMP communication protocol
- · Setting each alarm value based on actual requirements

### **Technical Specifications**

Model		EMS2000
Input	Power Digital Input	100~240 Vac, 50/60 Hz Wet Contact Signal • Alarm Voltage 5~24 Vdc, 1-9 mA Dry Contact Signal • Normal: Off (open circuit) • Alarm: On (short circuit)
	Analog Input	Voltage: 0~10Vdc Current: 4~20 mA Range: 0~50°C
	Resistance Temperature	Accuracy: ± 1°C with 3-wire PT100 Support 2-wire or 3-wire resistance
	Detection (x1) Leakage	Detect Voltage < 1V (alarm signal with S-1FP leak sensor)
Output	Sensor HUB Delta Bus Relay Output	For connection with sensor devices (such as smoke detectors, fire detectors, or door sensors, etc) and support: + 12V, 0.8A (max) + 24V, 1.0A (max) One port limit 0.6A + 12V, 0.8A (max) 26 Vdc (max), 0.8A (max)
Alert	Warning Light (X1)	Included in the package and can connect to EMS2000 via a Sensor Hub converter (through Port 1 or Port 2) to alert for abnormal conditions.
Network Connection	RJ45 (X1) RS485 (X2) Console (X1)	10/100 Base-T Standard ModBus Connect to PC via RJ-45 to DB9 cable (cable is included in the package) A configuration port is available for the console mode.
Environment	Operating Temperature Storage Temperature Operating Humidity	0 ~ 45°C -20 ~ 60°C 0~ 90% RH (non-condensing)
Dimensions	Product (W x D x H) Package (W x D x H)	440 x 157 x 44 mm 510 x 410 x 150 mm
Weight	Product Package	2.4 kg 5 kg

These specifications are subject to change without notice

# One Tool. Complexity Mastered.

Delta InfraSuite Manager. Integrated Efficiency.



# InfraSuite Manager -Data Center Infrastructure Management (DCIM)

Have the entire data center at your fingertips!







### EnviroProbe

EnviroProbe monitors temperature, humidity in a single cabinet or area and transmits signals from environment sensor devices in the data center (e.g. door sensors, smoke detectors, fire detectors, water-leakage detectors etc.) to management via network. EnviroProbe also controls its connected devices when equipped with digital and analog outputs, keeping the IT manager promptly informed of all environmental changes by giving alarms, controlling the activation and deactivation of an external device (e.g. a magnetic lock), or by giving a sound alert using its own built-in buzzer upon detection of water leakage.

### Easy to manage

- · Monitoring temperature, humidity of the environment
- Backlight LCD display
- Digital/analog inputs and outputs


### Convenience

- Work with EnviroStation(EMS2000) to monitor via internet browser
- InfraSuite Manager software for remote monitoring and recording

### Flexibility

• Work with EnviroStation(EMS2000) to support SNMP communication protocol





▲ Connecting EnviroProbes with EnviroStation can expand the scope of the monitored area.

### **Technical Specifications**

Model		EMS1000	EMS1100	EMS1200		
Input Voltage		EMS2000 Delta-BUS or SNMP Card: 12 Vdc (pin 1 & 4) PDU SNMP card: 5 Vdc (Pin 2 & 4)				
Purpose		To collect data from connected devices (temperature & humidity)	To control connected devices	To collect data from and control connected devices		
Input/Output Contacts		4 dry/wet contact inputs	4 digital outputs	2 analog inputs, 1 analog output 1 water-leakage detection (built- in buzzer)		
		Connect to EnviroStation (EMS2000) or SNMP IPv6 card		Connect to EnviroStation (EMS2000)		
Input		Wet Contacts:5~24Vdc, 1~8mA; Dry Contacts: Open/Short Status	N/A	Voltage: 0~10Vdc (12bit) Current: 0~20mA (12bit)		
Output		N/A	Contact voltage/Contact current/Contact tolerance 60Vdc/1A/60W; 30Vac/2.08A/62.5VA	Voltage: 0~10Vdc (12bit) Current: 4~20mA (12bit)		
Cascade number to EMS2000		Up to 16 units	Up to 4 units	Up to 5 units		
Dimensions (WxDxH)		Product: 66 x 33 x 103 mm Package: 91 x 42 x 133 mm				
Weight		Net Weight: 120g	130g			
		Gross Weight: 140g	150g			
Environment	Temperature	Operation: 0 ~ 60°C				
		Storage: -30 ~ 80°C	Storage: 0 ~ 60°C			
		Accuracy: ± 0.4°C & 0 ~ 60°C	N/A			
	Humidity	Operation: 0 ~ 90% RH (no condensation				
		Storage: 0 ~ 100% RH (no condensatio	n)			
		Accuracy: ± 3°C & 0 ~ 80°C	N/A			
	Altitude	0 ~ 10,000 feet				
Conformance		CE				
		EN55022 (CISPR 22) Class B				
		EN55024 (Level 3 @Air 8 KV/contact 4 KV)				

Model		EMS1000	EMS1100	EMS1200		
Input Voltage		EMS2000 Delta-BUS or SNMP Card: 12 Vdc (pin 1 & 4) PDU SNMP card: 5 Vdc (Pin 2 & 4)				
Purpose		To collect data from connected devices (temperature & humidity)	To control connected devices	To collect data from and control connected devices		
Input/Output Contacts		4 dry/wet contact inputs	4 digital outputs	2 analog inputs, 1 analog outpu 1 water-leakage detection (built in buzzer)		
		Connect to EnviroStation (EMS2000) or SNMP IPv6 card		Connect to EnviroStation (EMS2000)		
Input		Wet Contacts:5~24Vdc, 1~8mA; Dry Contacts: Open/Short Status	N/A	Voltage: 0~10Vdc (12bit) Current: 0~20mA (12bit)		
Output		N/A	Contact voltage/Contact current/Contact tolerance 60Vdc/1A/60W; 30Vac/2.08A/62.5VA	Voltage: 0~10Vdc (12bit) Current: 4~20mA (12bit)		
Cascade number t	o EMS2000	Up to 16 units	Up to 4 units	Up to 5 units		
Dimensions (WxD)	xH)	Product: 66 x 33 x 103 mm Package: 91 x 42 x 133 mm				
Weight		Net Weight: 120g	130g			
		Gross Weight: 140g	150g			
Environment	Temperature	Operation: 0 ~ 60°C				
		Storage: -30 ~ 80°C	Storage: 0 ~ 60°C			
		Accuracy: ± 0.4°C & 0 ~ 60°C	N/A			
	Humidity	Operation: 0 ~ 90% RH (no condensation	on)			
		Storage: 0 ~ 100% RH (no condensatio	n)			
		Accuracy: ± 3°C & 0 ~ 80°C	N/A			
	Altitude	0 ~ 10,000 feet				
Conformance		CE				
		EN55022 (CISPR 22) Class B				
		EN55024 (Level 3 @Air 8 KV/contact 4 KV)				

These specifications are subject to change without notice.





# Using too much energy to keep your data center cool?

# Delta InfraSuite Precision Cooling

The most reliable and efficient cooling solutions

Power consumption for air conditioning can account for 45% of a data center's total electricity expenses. Delta's InfraSuite Precision Cooling is designed with smart cooling technology to effectively solve thermal issues and reduce the electricity required for cooling. It provides the best cooling solution to meet 24 hours × 365 days of continuous operation requirements for a constant temperature and humidity in a critical equipment environment, such as for:

- Data center from small, medium to enterprise
- Cloud data center
- Colocation data center
- Prefabricated data center
- Medical equipment room
- Research laboratory
- Precision manufacturing equipment room



# Delta InfraSuite Precision Cooling

Modern data centers have implemented a high-density model, mainly based on blade servers, to increase space utilization and accommodate the rapid expansion of new IT equipment. This model requires a higher power supply density and creates bigger heat dissipation problems, where increased power consumption for air conditioning can account for 45% of total data center electricity expenses. With this in mind, heat dissipation and electricity expenses are important indices against which operational expenditures of the data center can be measured.

As a leading global manufacturer of fans and a specialist in power management, Delta Electronics was perfectly positioned to develop Delta InfraSuite Precision Cooling solutions in order to provide practical, optimized, innovative methods for data center cooling. Delta InfraSuite Precision Cooling solutions employ either chilled water or direct expansion types to remove the heat produced by the hardware within the data center. Delta provides various cooling solutions, including RowCool chilled water type, RowCool direct expansion type and RoomCool series direct expansion type, to fulfill customers' diversified requirement. Applicable sectors cover cloud, colocation, telecommunication, semiconductor, precision manufacturing, enterprises, education, etc.

Various design options can also be implemented for the optimal solutions. Delta's comprehensive offerings include hot aisle or cold aisle containment, chilled water temperature setting, free cooling technology, and more. Those flexible cooling configurations and designs play an important role for data centers to achieve target PUE for more energy savings.





## RowCool Series 29/43/70/95kW, Chilled Water

Delta's RowCool CW offers outstanding performance in high temperature chilled water applications via the optimized design of its heat exchanger. With industry-leading high cooling capabilities, the RowCool CW increases the overall cooling efficiency of data center precision cooling systems. The cooling capacity of a single unit can reach up to 260kW. The RowCool CW provides the best cooling solutions for data centers over hundreds of kW, focusing on both high efficiency and high density.

### **High Efficiency**

- · Optimized for high temperature chilled water applications, the heat exchanger design increases the overall efficiency of precision cooling systems.
- The Electronically Commuted (EC) Fans design provides variable fan speed control for optimal speeds in real-time according to load changes, avoiding unnecessary power waste.
- · Closely couples to IT heat loads and quickly adapts to load changes for direct and effective heat removal.

### **High Availability**

- · Supports dual power feed input and is suitable for any tier level of power reliability architectures.
- Thanks to the inherent redundancy design of the fan system, other fans automatically increase fan speeds to make up for the required airflow if one of the fans malfunctions.
- 1+1 redundant design of the power modules increases reliability (applicable to some models).
- · Hot-swappable power module and fan design allows replacement without the need of a power shut down while malfunctioning.
- The smart group control function is equipped with rotation, back up, competition free, and soft start functions.
- · Comprehensive operation monitoring such as chilled water flow and leakage detection allows full control of machine operations and the ability to take necessary troubleshooting measures in real-time.

### **High Flexibility**

- · Top or bottom piping and wiring options are available to satisfy the pipeline design needs for different data center requirements.
- · Multiple communication interfaces satisfy the surveillance and communication needs of a variety of data centers.
- · High efficiency filter (MERV 8) or washable filters (MERV 1) are available for users to choose according to their needs.
- · Equipped with casters for easy movement and positioning during installation without the need for additional handling tools.
- 2.4-meter-high models using the 52U rack are also available to customers. (For special height requirements, please contact your local Delta office)



### **Technical Specifications**

Model		CW 29 kW	CW 43 kW	
		HCH1850	HCH1870	
Power	Input	1-phase 220-240	)V, 50/60 Hz	
Capacity	Total Capacity (*1)	30.8 kW	43.4 kW	
	Sensible Capacity (*1)	30.2 kW	43 kW	
	Total Capacity (*2)	37.1 kW	50.4 kW	A A
	Sensible Capacity (*2)	37.1 kW	50.4 kW	
	Total Capacity (*3)	28.8 kW	36 kW	Power Supply Redundanc
	Sensible Capacity (*3)	28.8 kW	36 kW	
Fan	Туре	EC		
Piping Connection		Top / Bottom		
Conformance		CE		- Otto
Communication		RS-485 x 1, Inpu dry contact x 2, \$	ut dry contact x 2, Output SNMP slot x 1	
Dimension	Width	300 mm	300 mm	
	Depth	1090 mm	1090 mm	Hot-swappable fans
	Height	2000 mm	2000 mm	
Weight		185 kg	187 kg	

\*1. Rating capacity is measured at 40.6°C DB / 21.6°C WB / Inlet water temperature 7°C. \*2. Maximum capacity is measured at 48.9°C DB / 23.9°C WB / Inlet water temperature 7°C. \*3. High temperature water capacity is measured at 40.6°C DB / 21.6°C WB / Inlet water temperature 12°C / Outlet water temperature 20°C.

Model		CW 70kW	CW 70kW	CW 95kW	CW 95kW
		НСН1СВ0	HCH1CB0 Humidity Control	HCH1CD0	HCH1CD0 Humidity Control
Power	Input	3-phase 380-415V	′, 50/60 Hz		
Capacity	Total Capacity (*1)	69.3 kW	69.3 kW	92.6 kW	92.6 kW
	Sensible Capacity (*1)	69.3 kW	69.3 kW	91.6 kW	91.6 kW
	Total Capacity (*2)	83.1 kW	83.1 kW	110.7 kW	110.7 kW
	Sensible Capacity (*2)	83.1 kW	83.1 kW	110.7 kW	110.7 kW
	Total Capacity (*3)	57.4 kW	57.4 kW	79.4 kW	79.4 kW
	Sensible Capacity (*3)	57.3 kW	57.3 kW	79.4 kW	79.4 kW
Fan	Туре	EC			
Heater	Туре	None	Finned tube reheater	None	Finned tube reheater
Humidifier	Туре	None	Electrode	None	Electrode
Piping Connection		Top / Bottom			
Conformance		CE			
Communication		RS-485 x 1, Input	dry contact x 2, Output dry c	contact x 2, SNMP s	lot x 1
Dimension	Width	600 mm	600 mm	600 mm	600 mm
	Depth	1090 mm	1090 mm	1090 mm*4	1090 mm*4
	Height	2000 mm	2000 mm	2000 mm	2000 mm
Weight		368 kg	375 kg	415 kg	422 kg

\*1. Rating capacity is measured at 40.6°C DB / 21.6°C WB / Inlet water temperature 7°C.

\*2. Maximum capacity is measured at 48.9°C DB / 23.9°C WB / Inlet water temperature 7°C.

\*4. Depth is 1200 mm for top piping model.

All specifications are subject to change without prior notice.



\*3. High temperature water capacity is measured at 40.6°C DB / 21.6°C WB / Inlet water temperature 12°C / Outlet water temperature 20°C.



## RowCool Series 35kW, Direct Expansion

Delta's RowCool DX series uses high-efficiency DC inverter compressors and electronically Commuted (EC) Fans. Using Delta's best fuzzy control mode, the RowCool DX series is the highly efficient, outstanding direct expansion (DX) type cooling product. Improving the high efficiency and power density of medium or small sized data center, and offering both convenience and easy maintenance, Delta's RowCool DX is the best choice for optimizing the total cost of ownership (TCO).

### **High Efficiency**

- Both compressor and fans use DC brushless motors that provide high efficiency and great power-savings.
- The inverter-driven design provides variable fan speed control for optimal speed in real-time according to load changes, avoiding power waste.
- · Condenser fan operation is more stable and energy-saving via fuzzy control compared to traditional control systems.
- · Closely couples to IT heat loads and quickly adapts to load changes for direct and effective heat removal.

### **High Availability**

- · Supports dual power feed input and is suitable for any tier level of power reliability architectures.
- Thanks to the inherent redundancy design of the fan system, other fans automatically increase fan speeds to make up for the required airflow if one of the fans malfunctions.
- Using the optional condenser models for low temperature, the RowCool DX series can operate in environments below -40°C.
- The smart group control function is equipped with rotation, back up, competition free, and soft start functions.
- · Complete operation monitoring such as air supply and return airflow temperature allows full control of operations and the ability to take necessary troubleshooting measures in real-time.

### **High Flexibility**

- · Top or bottom piping and wiring options are available to satisfy the design requirements of different data centers.
- · Various communication interfaces satisfy the surveillance and communication needs of various data centers.
- · High efficiency filter (MERV 8) or washable (MERV 1) filters are available for users to choose according to their needs.
- Equipped with casters for convenient movement and positioning during installation without the need for additional handling tools.
- Condensers equipped with AC fans are also available for budget customers.

**Technical Specifications** 

Model		DXA 35kW	DXA 35kW
		HCH6C60	HCH6C60 Humidity Control
Power	Input	3-phase 380-415V, 50/60	Hz
Capacity *	Total capacity	35.6 kW	35.6 kW
	Sensible capacity	34.5 kW	34.5 kW
Fan	Туре	EC	
Reheater	Туре	None	Finned tube reheater
Humidifier	Туре	None	Electrode
Connection		Top / Bottom	
Conformance		CE	
Communication		RS-485 x 1, Input dry con	tact x 1, Output dry contact x 1, SNMP x 1
Dimension	Width	600 mm	600 mm
	Depth	1090 mm	1090 mm
	Height	2000 mm	2000 mm
Weight		340 kg	345 kg

\* Capacity is measured at 24°C return air temperature, 50% relative humidity and 45°C condensing temperature.

### **Outdoor Unit**

Model		HFC6B50-15S	HFC6B70-17D	
Input	1-phase 220-230V, 50	1-phase 220-230V, 50Hz		
Туре	AC			
Width	1515 mm	1715 mm	1915 mm	
Depth	1100 mm	1100 mm	1100 mm	
Height	1090 mm	1090 mm	1090 mm	
	99 kg	107 kg	142 kg	
	Type Width Depth	TypeACWidth1515 mmDepth1100 mmHeight1090 mm	Input         1-phase 220-230V, 50Hz           Type         AC           Width         1515 mm         1715 mm           Depth         1100 mm         1100 mm           Height         1090 mm         1090 mm	Input         1-phase 220-230V, 50Hz           Type         AC           Width         1515 mm         1715 mm         1915 mm           Depth         1100 mm         1100 mm         100 mm           Height         1090 mm         1090 mm         1090 mm

Model		HCC6C50-13S	HCC6C50-15S	HCC6C70-17D	
Power	Input	3-phase 380-415V, 50	3-phase 380-415V, 50/60Hz		
Fan	Туре	EC			
Dimension	Width	1515 mm	1715 mm	1915 mm	
	Depth	1100 mm	1100 mm	1100 mm	
	Height	1090 mm	1090 mm	1090 mm	
Weight		102 kg	110 kg	148 kg	

All specifications are subject to change without prior notice.



### RoomCool F Series

The Delta RoomCool F series, using electronically commuted (EC) fans, are room-based precision cooling of modern data center developed specifically for medium or small sized data centers. The Delta RoomCool F series' design achieves a high Annual Energy Efficiency Ratio (AEER), as well as high reliability and flexibility. As most data centers use traditional air supplies under a raised floor, the new approach of the F series offers both traditional and modern options. The F series is the best choice for medium or small sized data centers, for both building new data center facilities and retrofits.

### **High Efficiency**

- · Fans can be configured under a raised floor to reduce fan power consumption by about 20%.
- · All series use EC fans with variable fan speeds set according to static pressure of data centers' requirement, optimizing the operation and performance of the precision cooling system.
- Smart fuzzy control of condenser fan operation is more stable and energy saving compared to traditional controls.
- Highly efficient scroll compressor with various energy-saving optimization designs provides traditional data centers with outstanding AEER performance.

### **High Availability**

- Compact design with full front access maintenance minimizes footprint and maintenance space and creates maximum available IT space in the same data center area.
- Dual compressor system models offer internal redundancy function for continuous system operation when other systems malfunction.
- · Color graphical touch panel offers user-friendly, interactive operation.
- Using the optional condenser models for low temperature allows operations in environments below -40°C.
- · Smart group control offers rotation, back up, competition free, and soft start functions.
- Used with Delta ADU provides sufficient cooling capacity for some high power density racks.

### **High Flexibility**

- Depending on raised floor height or customer preference, fan installation can be below the raised floor or inside the RoomCool machine. Installing fans directly does not require additional accessories, settings, or tools. Fan installation under the floor reduces power consumption and noise.
- · Full front access maintenance does not require rear maintenance space. Installation against a wall to fit with the layout design of the data center is possible for maximum flexibility.
- · Multiple communication interfaces satisfy the surveillance and communication needs for a variety of data centers.
- · Condensers equipped with AC fans are also available for budget customers.



### **Technical Specifications**

Model		HCD6640-20	HCD6660-30	HCD6660A-35	HCD6670A-40	HCD6680A-50	HCD66A0A-60	HCD66B0A-70
Air flow		Down flow						
Power	Input	3-phase 380-4	15V, 50 Hz					
Capacity*	Total capacity	17.8 kW	25.7 kW	34.1 kW	36.8 kW	48.5 kW	55.1 kW	65.8 kW
	Sensible capacity	16.0 kW	23.1 kW	28.3 kW	30.5 kW	43.7 kW	49.6 kW	59.2 kW
Compressor	Туре	Scroll compres	sor					
	Referigerant	R410A						
Fan	Туре	EC						
Heater	Туре	Electronical he	ater					
Humidifier	Туре	Electrode hum	idifier					
Filter	Туре	MERV 8						
Conformance		CE						
Display		Touch panel						
Communication		RS-485 x 1, In	put dry contact >	x 2, Output dry co	ontact x 6, SNMF	<sup>o</sup> x1		
Dimensions	Width	852 mm	852 mm	852 mm	852 mm	1702 mm	1702 mm	2052 mm
	Depth	850 mm	850 mm	850 mm	850 mm	850 mm	850 mm	850 mm
	Height	1970 mm	1970 mm	1970 mm	1970 mm	1970 mm	1970 mm	1970 mm
Weight		250 kg	288 kg	311 kg	314 kg	520 kg	527 kg	595 kg

\* Cooling capacity is measured at 24°C return air temperature, 50% relative humidity and 45°C condensing temperature.

### **Outdoor Unit**

Model		HFC6B40-09S	HFC6B40-11S	HFC6B40-13S	HFC6B50-15S	HFC6B70-17D	HFC6B70-20D
Power	Input	1-phase 220-230\	/, 50Hz				
Fan	Туре	AC					
Dimension	Width	1115 mm	1315 mm	1515 mm	1715 mm	1915 mm	2215 mm
	Depth	1100 mm	1100 mm	1100 mm	1100 mm	1100 mm	1100 mm
	Height	1090 mm	1090 mm	1090 mm	1090 mm	1090 mm	1090 mm
Weight		79 kg	89 kg	99 kg	107 kg	142 kg	154 kg

Model		HCC6C40-09S	HCC6C40-11S	HCC6C50-13S	HCC6C50-15S	HCC6C70-17D	HCC6C70-20D
Power	Input	3N~, 380-415V, 50	0/60Hz				
Fan	Туре	EC					
Dimension	Width	1115 mm	1315 mm	1515 mm	1715 mm	1915 mm	2215 mm
	Depth	1100 mm	1100 mm	1100 mm	1100 mm	1100 mm	1100 mm
	Height	1090 mm	1090 mm	1090 mm	1090 mm	1090 mm	1090 mm
Weight		82 kg	92 kg	102 kg	110 kg	148 kg	160 kg

All specifications are subject to change without prior notice.





User-friendly color touch screen display

Energy-saving EC Fans







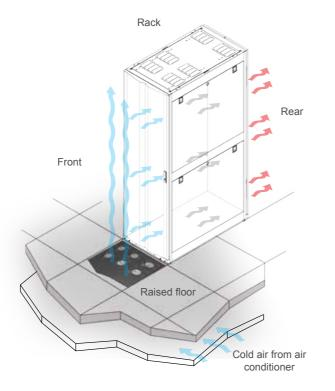
Fans under raised floor provide same air flow with 20% less power consumption



### Air Distribution Unit

For data centers with raised floors, the space beneath the floors are usually used as the cold aisle to deliver cold air to the IT racks. In data centers with this type of architecture, the amount of cold air that can be received by each IT rack depends on the static pressure of the cold aisle, the opening areas on floors as well as the suction capability of the racks. If any of these three criteria are insufficient, the rack will face the problem of insufficient supply of cold air and result in overheating.


The Delta ADU provides data centers with a simple solution for hot spots at the end of an aisle or for overheated high power density racks. Delta's ADU installs under the original openings of a raised floor where it detects the temperature inside a target rack or hot spot. The ADU automatically adjusts the rotation speed of its electronically commuted (EC) fan to provide the cool air needed by the target rack or hot spots.



### **Technical Specifications**

Model		HC5990
Power	Rated voltage	1-phase 100-240
Fan	Туре	EC
	Communication	Dry contact x 4
Conformance		CE, EN55022 CI
Dimensions (W x H x D)		430 x 400 x 54 m
Weight		5.6 kg

All specifications are subject to change without prior notice.



### Features and Benefits

- Maximum airflow above 1000 CFM.
- Inherent redundancy design if a fan malfunctions, other fans automatically increase in speed to make up the required airflow.
- The EC fan uses internal temperature data feedback of the target rack to automatically adjust fan speed and achieve the required rack temperature.
- Installs directly under raised floors with common openings no need for special raised floors.
- Four dry contact outputs and one input for administrators to monitor and control.





0 Vac
Class A
mm



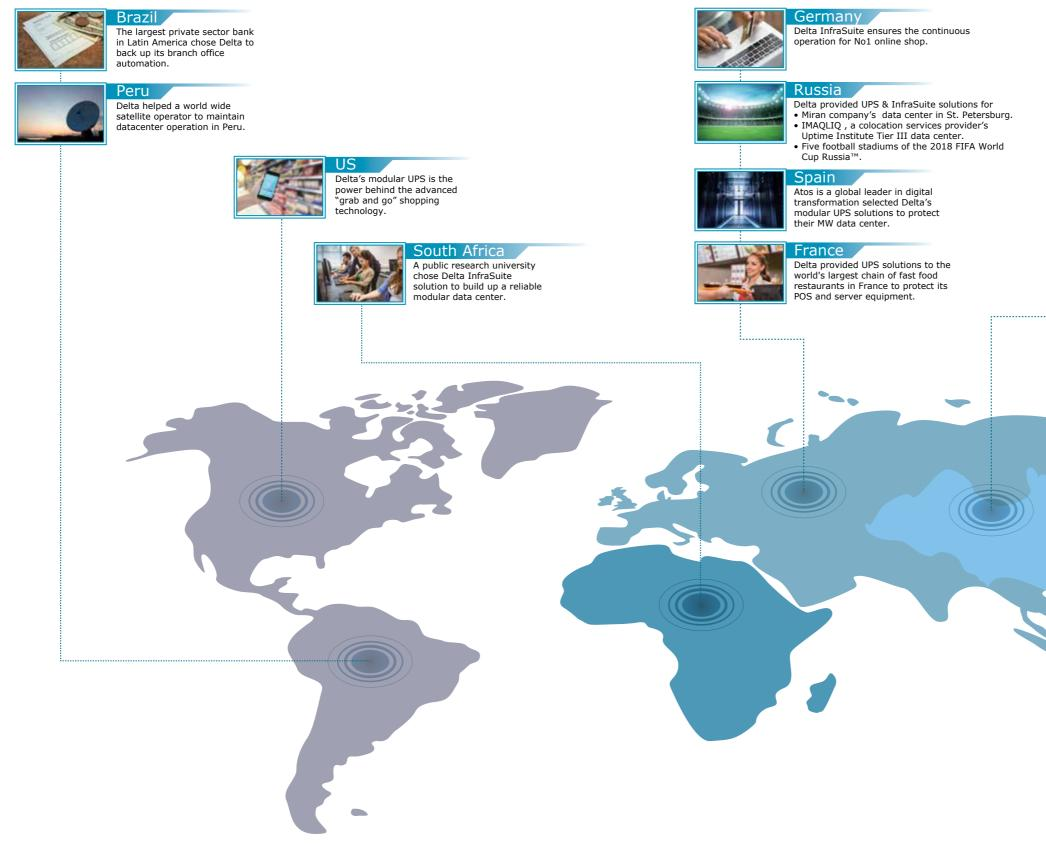


Easily installed beneath raised floor



# Trust Is Earned With Competence and Capability

Smarter modular data center solutions -Delta InfraSuite is the choice of world top customers



	China Delta provided UPS & InfraSuite solutions for • A world-class theme park in Shanghai. • World's largest Chinese website service company. • Shanghai Mobile Whirlpool IDC data center. • China Mobile/ China Telecom/ China Unicom. • ShanXi Broadcasting & TV Tower.
	Korea The largest airport in South Korea chose Delta modular UPS to safeguard its immigration office data centers.
	<ul> <li>Taiwan</li> <li>The world leading semiconductor company and one IC design company adopted Delta InfraSuite for their high power density data centers.</li> <li>Delta InfraSuite solutions helped Nation Chung Cheng University to build green data centers.</li> </ul>
CREDIT REPORT	Thailand A global leading ICT service provider chose Delta DCIM solution for a financial credit rating company.
<b>Stoke</b>	India The large government development bank selected Delta UPS to provide highly reliable power protection for the data center.
	<image/>

### Europe

**Czech Republic** 

Delta Energy Systems (Czech Republic), spol.s r.o. Perucka 2482/7, 120 00 Praha 2, Czech Republic T +420 272 019 330 E ups.czech.republic@deltaww.com

#### Finland

Delta Solutions (Finland) Oy P.O. Box 63, Juvan teollisuuskatu 15, FIN-02921 Espoo, Finland T +358 9 84966 0 E ups.finland@deltaww.com

#### France

Delta Electronics (France) S.A. Zl du bois Chaland 2, 15 rue des Pyrénées, Lisses, 91056 Evry Cedex, France T +33 1 69 77 82 60 E ups.france@deltaww.com

#### Germany

Delta Energy Systems (Germany) GmbH Coesterweg 45, 59494 Soest, Germany T +49 2921 987 0 E ups.germany@deltaww.com

#### The Netherlands - EMEA Headquarters

Delta Electronics (Netherlands) BV Zandsteen 15, 2132MZ Hoofddorp, The Netherlands T +31 (0) 20 800 39 00 E ups.netherlands@deltaww.com

#### Poland

Delta Electronics (Poland) Sp. z.o.o. 23 Poleczki Str., 02-822 Warszawa, Poland T +48 22 335 26 00 E ups.poland@deltaww.com

#### Russia

Delta Energy Systems LLC Vereyskaya Plaza II, office 112, Vereyskaya str.17, 121357 Moscow, Russia T +7 495 644 3240 E ups.russia@deltaww.com

### Slovak Republic

Delta Electronics (Slovakia) s.r.o. Botanicka 25/A, SK - 841 04 Bratislava, Slovakia T +421 2 6541 1258 E ups.slovakia@deltaww.com

#### Switzerland

Delta Electronics (Switzerland) AG Freiburgstrasse 251, 3018 Bern-Bümpliz, Switzerland T +41 31 998 53 11 E ups.switzerland@deltaww.com

### Spain

Delta Electronics Solutions (Spain) SLU. Ctra. de Villaverde a Vallecas, 265 1º Dcha Ed. Hormigueras, 28031 - Madrid, Spain T +34 91223 7420 E ups.spain@deltaww.com

#### Turkey

Delta Greentech Electronic San. Ltd. Serifali Mevkii Barboros Bulvari Soylesi Sok No 19 Y.Dudullu-Umraniye/Istanbul, Turkey T +90 216 499 9910 E ups.turkey@deltaww.com

#### United Kingdom

Delta Electronics Europe Ltd. 1 Redwood Court, Peel Park, Campus, East Kilbride, G74 5PF, United Kingdom T +44 1355 588 888 E ups.united.kingdom@deltaww.com

## Middle-East & Africa

### South Africa

Delta Energy Systems MEA (Switzerland) AG South Africa Representative Office Unit 305B, Lougardia Building, Cnr Embankment and Hendrik Verwoerd Drive, Centurion, 0157, South Africa T +27 12 663 2714 E ups.south.africa@deltaww.com

#### **United Arab Emirates**

Delta Energy Systems (Switzerland) AG Dubai Representative Office P.O. Box 185668 Gate 7, 3rd Floor, Hamarain Centre, Dubai T +971 425 99 55 3 E info.middle-east@deltaww.com

### Americas

Brazil

Delta Greentech (Brasil) S/A Rua Itapeva, N° 26 - 3° andar 01332 000 - São Paulo - SP T +55 11 3530 8658 E ups.brazil@deltaww.com

#### The United States

Delta Electronics (Americas) Ltd. 46101 Fremont Blvd. Fremont, CA 94538 T +1 510 344 2157 E ups.na@deltaww.com

### Asia Pacific

#### Australia

Delta Energy Systems Australia Pty Ltd. Unit 20-21, 45 Normanby Road, Notting Hill VIC 3168, Australia T +61 3 9543 3720 E ups.australia@deltaww.com

Sydney office: B46/24-32 Lexington Drive, Bella Vista NSW 2153, Australia

### China

Delta GreenTech (China) Co., Ltd. 238 Minxia Road, Pudong, Shanghai, 201209 P.R.C T +86 21 5863 5678 / +86 21 5863 9595 E ups.china@deltaww.com

#### India

Delta Power Solutions (India) Pvt. Ltd. Plot No. 43, Sector-35, HSIIDC, Gurgaon-122001, Haryana, India T +91 124 4874 900 E ups.india@deltaww.com

#### Indonesia

Wisma Aldiron 1st Floor, Suite 140, Jl. Jend. Gatot Subroto Kav. 72, Jakarta 12780, Indonesia E ups.indonesia@deltaww.com

#### South Korea

Delta Electronics (Korea), Inc. 1511, Byucksan Digital Valley 6-cha, Gasandong, Geumcheon-gu, Seoul, Korea 153-704 T +82 2 515 5303 E ups.south.korea@deltaww.com

#### Malaysia

C-05-08, LEVEL 05, BLOCK C, SKYPARK One City, Jalan USJ 25/1 47650 Subang Jaya Selangor Darul Ehsan, Malaysia E ups.malaysia@deltaww.com

#### Philippines

Unit 1001 Richmond Plaza, San Miguel Ave., Ortigas Centre, Pasig City, Philippines E ups.philippines@deltaww.com Singapore

### Singapore

Delta Energy Systems (Singapore) Pte Ltd. 4 Kaki Bukit Ave 1, #05-04, Singapore 417939 T +65 6747 5155 E ups.singapore@deltaww.com

### Taiwan

Delta Electronics Inc. 39 Section 2, Huandong Road, Shanhua Township Tainan County 74144, Taiwan T +886 6 505 6565 E ups.taiwan@deltaww.com

### Thailand

Delta Electronics (Thailand) Public Co., Ltd. 909 Soi 9, Moo 4, E.P.Z., Bangpoo Industrial Estate, Tambon Prakasa, Amphur Muang-samutprakarn, Samutprakarn Province 10280, Thailand T +662 709-2800 E ups.thailand@deltaww.com

### Vietnam

3rd floor, RIC Building, 51 Hoang Viet, Tan Binh, Ho Chi Minh City Vietnam E ups.vietnam@deltaww.com

